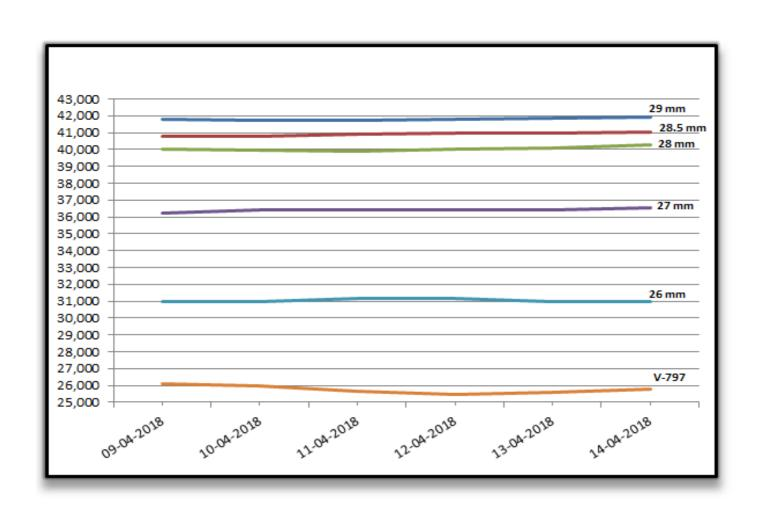
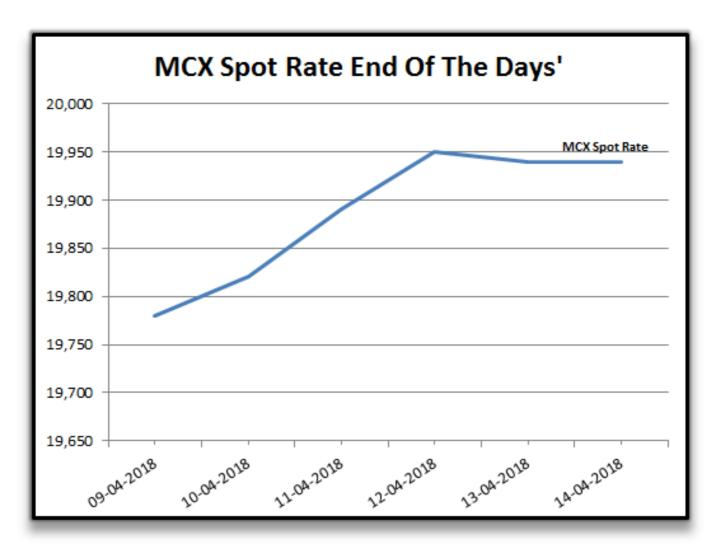
Gujcot Trade Association

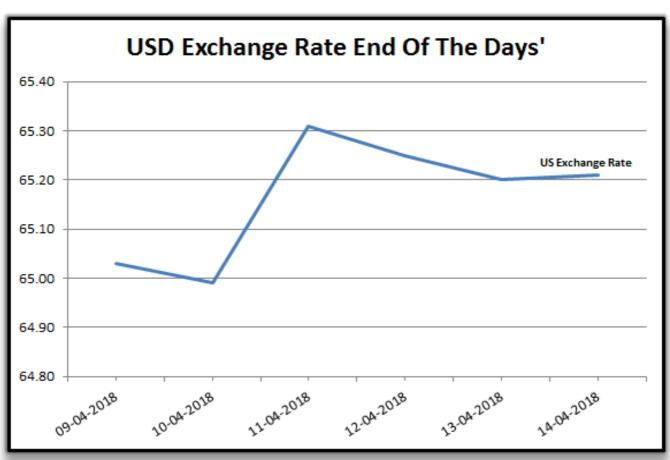
Weekly Report

Market Movement from 9th April 2018 to 14th April 2018

| Rate Of Last Week | | | | | | | | |
|-------------------|--------|----------|--------|--------|--------|--------|---------------|-------------|
| Date | 29 3.8 | 28.5 3.7 | 28 3.6 | 27 3.2 | 26 3.0 | V-797 | MCX Spot Rate | US Exchange |
| 09-04-2018 | 41,800 | 40,750 | 40,050 | 36,250 | 31,000 | 26,100 | 19,780 | 65.03 |
| 10-04-2018 | 41,750 | 40,800 | 39,950 | 36,400 | 31,000 | 26,000 | 19,820 | 64.99 |
| 11-04-2018 | 41,750 | 40,900 | 39,900 | 36,400 | 31,150 | 25,650 | 19,890 | 65.31 |
| 12-04-2018 | 41,800 | 41,000 | 40,000 | 36,400 | 31,150 | 25,450 | 19,950 | 65.25 |
| 13-04-2018 | 41,850 | 41,000 | 40,100 | 36,400 | 30,950 | 25,600 | 19,940 | 65.20 |
| 14-04-2018 | 41,900 | 41,050 | 40,250 | 36,550 | 31,000 | 25,800 | 19,940 | 65.21 |







Report prepared by

Kalpesh Patel

Manager

Gujcot Trade Association